
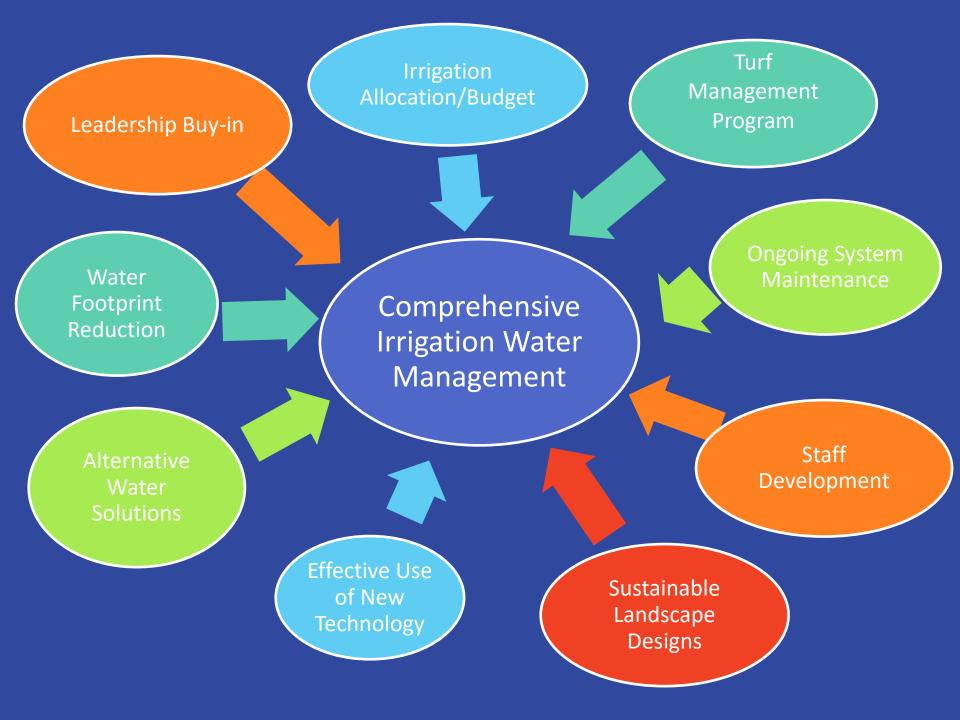
Water Conservation Program Update



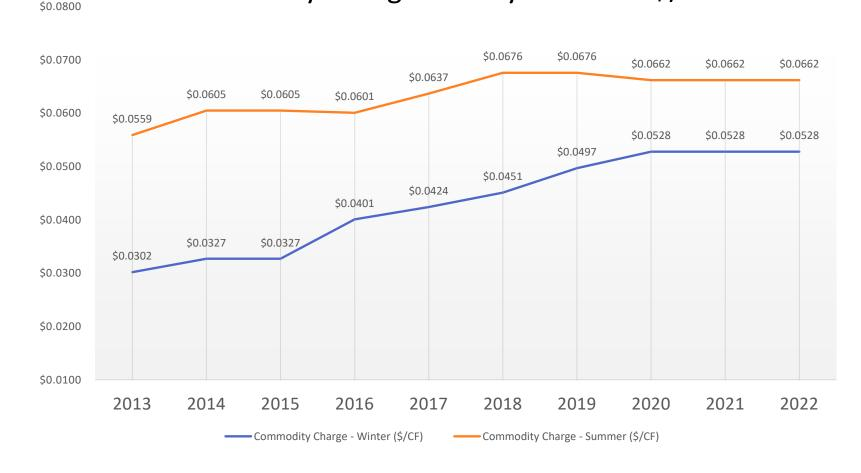




Potable Water Rates



10-Year Commodity Charge History - Potable \$/CF



Daily Service Charges



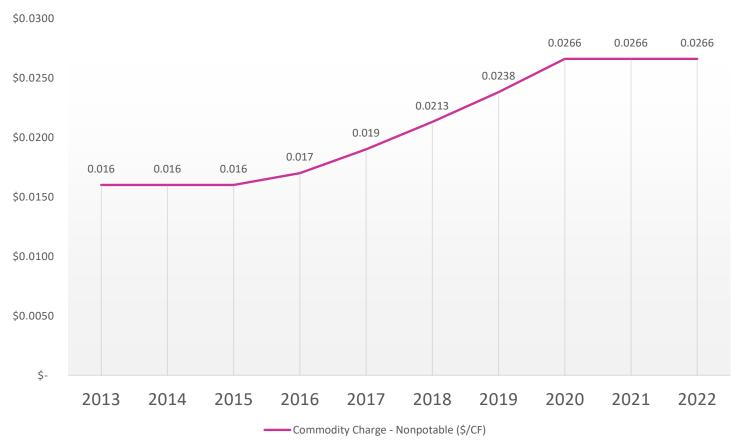
10-Year Daily Service Charge History



Nonpotable Water Rates



10-Year Commodity Charge History - Nonpotable (\$/CF)





Based on 2022 rates, how much did it cost to apply 24" of potable water to a five-acre park?

- A.) \$7,209
- B.) \$14,418
- C.) \$21,627
- D.) \$28, 836





2022 Annual Commodity Charges - Actual vs. Budget

District	Actual	Budget	% Budget Used
Central Parks	\$745,071	\$800,094	93%
Medians	\$233,690	\$211,289	111%
Misc.	\$29,979	\$55 <i>,</i> 765	54%
North Athletics	\$252,558	\$328,600	77%
North Parks	\$1,445,930	\$1,636,237	88%
South Athletics	\$380,228	\$499,372	76%
South Parks	\$695,029	\$837,350	83%
Grand Total	\$3,782,485	\$4,368,708	87%

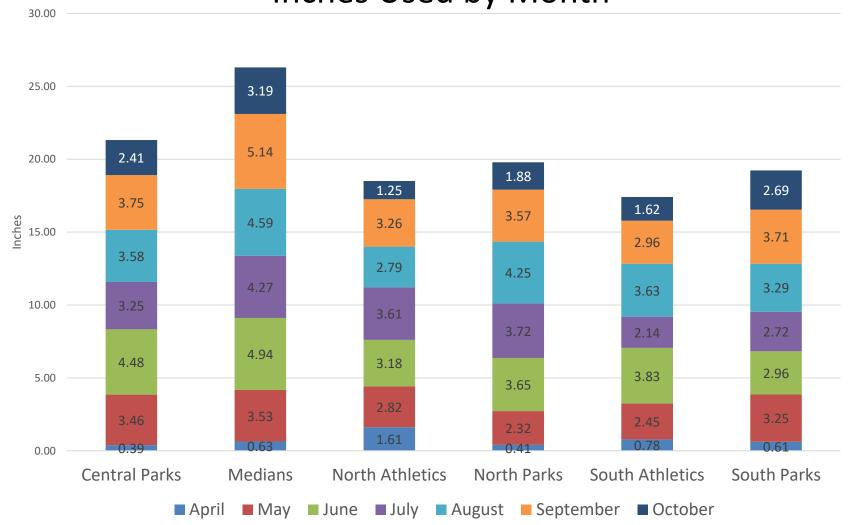


Irrigation Water Cost - Actual vs Budget





Inches Used by Month



Monthly Reports



Row Labels	April Usage (inches)	May Usage (inches)	June Usage (inches)	July Usage (inches)	August Usage (inches)	September Usage (inches)	October Usage (inches)	Annual Usage (inches)	% Annual Allocation Used
Adams Park	1.45	2.37	3.81	4.75	3.96	4.58	1.39	22.32	93%
Audubon Park Irrigation	0.00	2.78	4.42	2.03	2.69	4.51	0.70	17.13	71%
Betty Krouse	0.00	2.36	2.89	3.27	4.04	5.60	1.25	19.40	81%
Bonforte Irrigation	0.33	1.45	3.31	4.31	2.04	3.86	1.06	16.35	68%
Boulder Park Irrigation	0.27	1.44	2.42	3.94	4.20	4.97	1.71	18.95	79%
Bristol	0.36	1.27	1.87	2.91	2.64	8.93	3.15	21.14	88%
Frank Waters	0.04	2.43	3.18	4.43	3.48	3.70	1.00	18.27	76%
Franklin	0.00	1.07	2.49	7.43	4.57	7.18	0.00	22.75	95%

On average, how much total precipitation did we receive during the 2022 growing season?



- A. 5-6 inches
- B. 6-7 inches
- C. 7-8 inches
- D. 8-9 inches

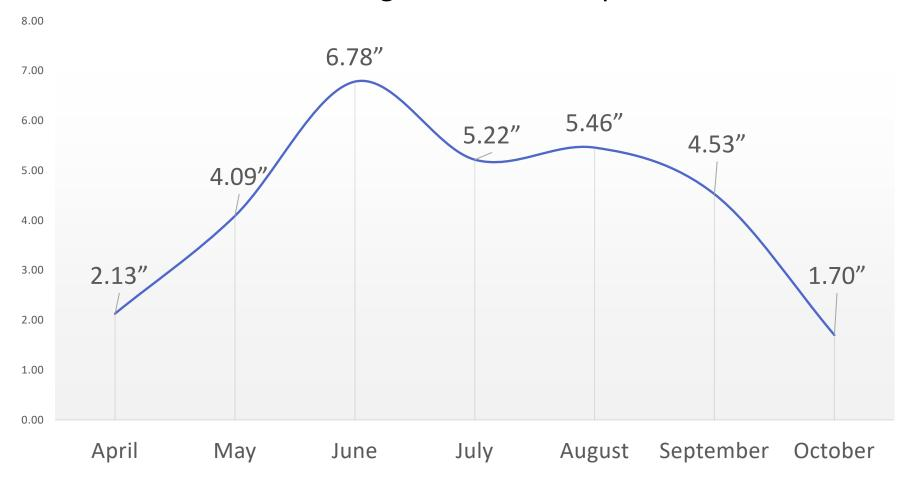
Parks AVG Total Precipitation							
	2022	2021	2020	2019	2018	2017	AVG
April	0.05	0.54	0.22	0.26	0.61	1.25	0.49
May	1.36	3.50	1.08	1.91	1.29	2.86	2.00
June	1.67	1.80	1.37	1.61	0.71	0.95	1.35
July	3.21	2.21	1.81	2.49	3.68	5.60	3.17
August	1.57	1.64	1.69	1.59	2.83	2.03	1.89
Septembe	0.50	0.98	0.35	0.55	0.53	2.63	0.92
October	0.12	0.03	0.00	0.05	0.37	0.16	0.12
Total	8.49	10.70	6.51	8.47	10.02	15.47	9.94



<u>Historical average at the airport = 12.45"</u>

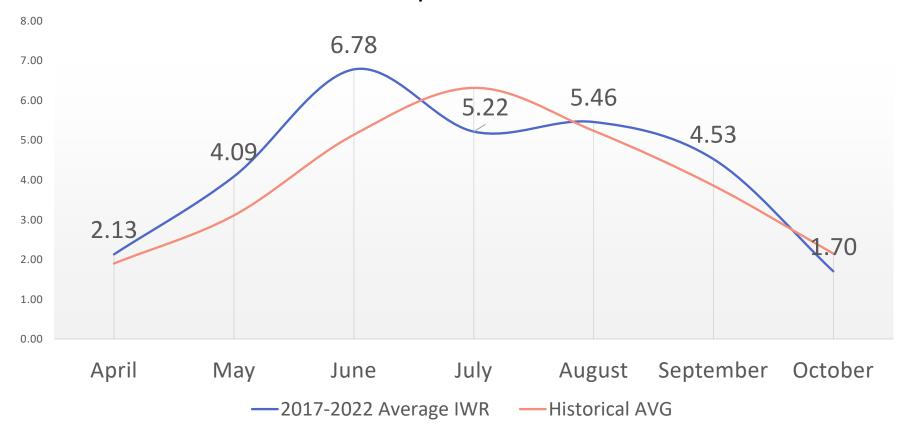


2017-2022 Irrigation Water Requirement



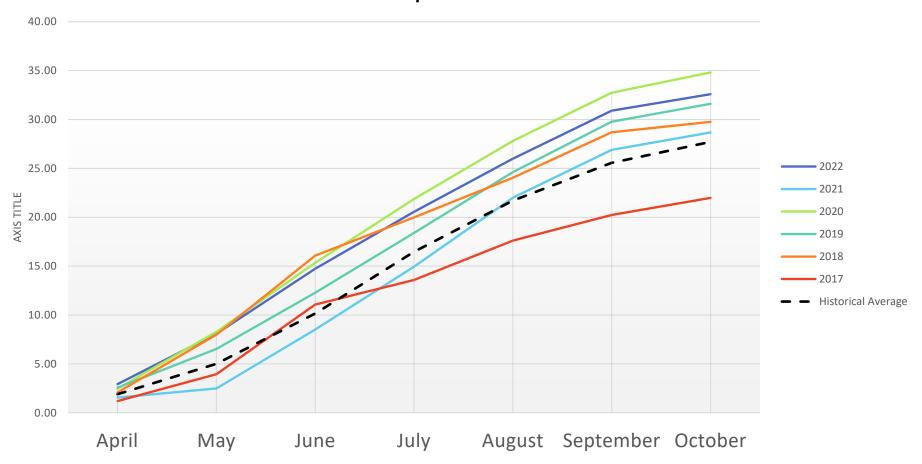


2017-2022 vs 1949-2009 Irrigation Water Requirement





2017-2022 Average Accumulated Irrigation Water Requirement



2022 Projects





2022 Projects







COLORADO SPRINGS OLYMPIC CITY USA

- ➤ South Monument Valley Park
- ➤ Irrigation System Replacement
- >APRA funded
- ➤ Total Cost \$338,767
- ➤ To be completed May 2023





- South Monument Valley Park Phase II
- > Irrigation System Replacement
- > ARPA funded
- > Total Cost TBD
- ➤ To be completed May 2024









10-Year Irrigation System Replacement Plan



Year 1						
Park	District	Acres	Cost	MV/FS	Total Cost	
Wahsatch - Willamette	Medians	3.20	\$56,000	\$2,800	\$58,800	
Otero	North Parks	3.91	\$68,425	\$3,421	\$71,846	
Tomah	North Parks	3.12	\$54,600	\$2,730	\$57,330	
Bricker	South Parks	3.99	\$69,825	\$3,491	\$73,316	
		Total	\$248,850	\$12,443	\$261,293	
		Year 2				
Bristol	Central Parks	1.58	\$27,650	\$1,383	\$29,033	
Printers Parkway	Central Parks	2.35	\$41,125	\$2,056	\$43,181	
Platte & Hancock	Medians	1.11	\$19,425	\$971	\$20,396	
Nevada - Madison	Medians	2.50	\$43,750	\$2,188	\$45,938	
Nevada - Van Buren	Medians	1.37	\$23,975	\$1,199	\$25,174	
Carver South	North Parks	2.18	\$38,150	\$1,908	\$40,058	
Formal Gardens	South Parks	2.36	\$41,230	\$2,062	\$43,292	
Quail East	South Parks	1.02	\$17,850	\$893	\$18,743	
		Total	\$253,155	\$12,658	\$265,813	
		Year 3				
Frank Waters	Central Parks	0.49	\$8,575	\$429	\$9,004	
Little Britches	Central Parks	0.63	\$11,025	\$551	\$11,576	
Nevada 3001	Medians	0.14	\$2,450	\$123	\$2,573	
Jackson	North Parks	8.23	\$144,025	\$7,201	\$151,226	
Bott	South Parks	3.54	\$61,950	\$3,098	\$65,048	
Rock Gardens	South Parks	1.46	\$25,463	\$1,273	\$26,736	
		Total	\$253,488	\$12,674	\$266,162	
		Year 4				
Bonforte	Central Parks	7.66	\$134,050	\$6,703	\$140,753	
Munchkin	Central Parks	0.28	\$4,900	\$245	\$5,145	
Roswell	Central Parks	1.74	\$30,450	\$1,523	\$31,973	
Nevada - Commerce	Medians	0.42	\$7,350	\$368	\$7,718	
Golden Hills	North Parks	4.26	\$74,550	\$3,728	\$78,278	
		Total	\$251,300	\$12,565	\$263,865	
		Year 5				
Mt View	Central Parks	0.36	\$6,300	\$315	\$6,615	
Wagner	Central Parks	4.63	\$81,025	\$4,051	\$85,076	
Nevada 3100	Medians	0.19	\$3,325	\$166	\$3,491	
Wahsatch & Washington	Medians	1.45	\$25,375	\$1,269	\$26,644	
Fremont	North Parks	7.86	\$137,550	\$6,878	\$144,428	
		Total	\$253,575	\$12,679	\$266,254	

Nevada - Vermijo Medians 1.75 \$30,625 \$1,531 \$32,1	Year 6								
Nevada - Willamette Medians 1.59 \$27,825 \$1,391 \$29,7	Park	District	Acres	Cost	MV/FS	Total Cost			
Williamette Medians Medians 2.96 \$51,800 \$2,590 \$54,250 Foothills Park North Parks 2.53 \$44,275 \$2,214 \$46,6 Bott South Parks 3.54 \$61,950 \$3,098 \$65,6 James Smith South Parks 2.15 \$37,625 \$1,881 \$39,9 Year 7 Boulder Central Parks 7.12 \$124,600 \$6,230 \$130,8 Happy Hollow Central Parks 0.23 \$4,025 \$201 \$4,4 Honey Bear Central Parks 0.23 \$4,025 \$201 \$4,4 Honey Bear Central Parks 0.23 \$4,025 \$201 \$4,4 Honey Bear Central Parks 0.23 \$4,025 \$201 \$4,2 Honey Bear Central Parks 0.24 \$79,450 \$3,973 \$83,4 Trues Mill Central Parks 1.46 \$25,550 \$1,278 \$26,6 Cascade - Cubrara Medians 0.12 <td< td=""><td>Nevada - Vermijo</td><td>Medians</td><td>1.75</td><td>\$30,625</td><td>\$1,531</td><td>\$32,156</td></td<>	Nevada - Vermijo	Medians	1.75	\$30,625	\$1,531	\$32,156			
Foothills Park	Nevada - Willamette	Medians	1.59	\$27,825	\$1,391	\$29,216			
South Parks 3.54 \$61,950 \$3,098 \$65,000	Willamette Medians	Medians	2.96	\$51,800	\$2,590	\$54,390			
South Parks South Parks Say, Say, Say, Say, Say, Say, Say, Say,	Foothills Park	North Parks	2.53	\$44,275	\$2,214	\$46,489			
Total \$254,100 \$12,705 \$266,8	Bott	South Parks	3.54	\$61,950	\$3,098	\$65,048			
Section	James Smith	South Parks	2.15	\$37,625	\$1,881	\$39,506			
Boulder			Total	\$254,100	\$12,705	\$266,805			
Boulder			Year 7						
Honey Bear Central Parks 0.23 \$4,025 \$201 \$4,25 \$4,045 \$4,0	Boulder	Central Parks		\$124,600	\$6,230	\$130,830			
Mark Twain Central Parks 4.54 \$79,450 \$3,973 \$83,471 Trues Mill Central Parks 1.46 \$25,550 \$1,278 \$26,8 Cascade - Cucharras Medians 0.48 \$8,400 \$420 \$8,8 Cascade - Library Medians 0.12 \$2,100 \$105 \$2,2 Nevada - Polk Medians 0.16 \$2,800 \$140 \$2,5 Year 8 Heather Crest Central Parks 4.50 \$78,750 \$3,938 \$82,40,40 Wahsatch - Caramillo Medians 2.34 \$40,950 \$2,048 \$42,42 Total \$253,225 \$12,661 \$265,42 Year 9 Betty Krouse Central Parks 2.14 \$37,450 \$1,873 \$39,938 Prairie Dog Central Parks 0.87 \$15,225 \$761 \$15, Prairie Grass Park Central Parks 1.84 \$32,200 \$1,610 \$33, Bij	Happy Hollow	Central Parks	0.23	\$4,025	\$201	\$4,226			
Trues Mill Central Parks 1.46 \$25,550 \$1,278 \$26,8 Cascade - Cucharras Medians 0.48 \$8,400 \$420 \$8,8 Cascade - Library Medians 0.12 \$2,100 \$105 \$2,7 Nevada - Polk Medians 0.16 \$2,800 \$140 \$2,5 Year 8 Heather Crest Central Parks 4.50 \$78,750 \$3,938 \$82,00 North Shook's Run Central Parks 7.63 \$133,525 \$6,676 \$140,00 Wahsatch - Caramillo Medians 2.34 \$40,950 \$2,048 \$42,00 Year 9 Betty Krouse Central Parks 2.14 \$37,450 \$1,873 \$39,00 Prairie Dog Central Parks 0.87 \$15,225 \$761 \$15,00 Prairie Grass Park Central Parks 1.84 \$32,200 \$1,610 \$33,00 Bijou Median Medians 1.11 \$19,425 \$971 \$20,0	Honey Bear	Central Parks	0.23	\$4,025	\$201	\$4,226			
Cascade - Cucharras Medians 0.48 \$8,400 \$420 \$8,8 Cascade - Library Medians 0.12 \$2,100 \$105 \$2,2 Nevada - Polk Medians 0.16 \$2,800 \$140 \$2,5 Year 8 Heather Crest Central Parks 4.50 \$78,750 \$3,938 \$82,7 North Shook's Run Central Parks 7.63 \$133,525 \$6,676 \$140,7 Wahsatch - Caramillo Medians 2.34 \$40,950 \$2,048 \$42,7 Year 9 Betty Krouse Central Parks 2.14 \$37,450 \$1,873 \$39,838 Prairie Dog Central Parks 0.87 \$15,225 \$761 \$15,77 Prairie Grass Park Central Parks 1.84 \$32,200 \$1,610 \$33,839 Bijou Median Medians 1.11 \$19,425 \$971 \$20,900 Nevada - Taylor Medians 0.28 \$4,900 \$245 \$5,000	Mark Twain	Central Parks	4.54	\$79,450	\$3,973	\$83,423			
Cascade - Library Medians 0.12 \$2,100 \$105 \$2,2 Nevada - Polk Medians 0.16 \$2,800 \$140 \$2,9 Total \$250,950 \$12,548 \$263,4 Year 8 Heather Crest Central Parks 4.50 \$78,750 \$3,938 \$82, North Shook's Run Central Parks 7.63 \$133,525 \$6,676 \$140, Wahsatch - Caramillo Medians 2.34 \$40,950 \$2,048 \$42, Total \$253,225 \$12,661 \$265, Year 9 Betty Krouse Central Parks 2.14 \$37,450 \$1,873 \$39, Prairie Dog Central Parks 0.87 \$15,225 \$761 \$15, Prairie Grass Park Central Parks 1.84 \$32,200 \$1,610 \$33, Bijou Median Medians 1.11 \$19,425 \$971 \$20, Nevada - Taylor Medians 0.28 \$4	Trues Mill	Central Parks	1.46	\$25,550	\$1,278	\$26,828			
Nevada - Polk Medians 0.16 \$2,800 \$140 \$2,500 \$12,548 \$263,40 \$263,4	Cascade - Cucharras	Medians	0.48	\$8,400	\$420	\$8,820			
Total \$250,950 \$12,548 \$263,4256	Cascade - Library	Medians	0.12	\$2,100	\$105	\$2,205			
Year 8 Heather Crest Central Parks 4.50 \$78,750 \$3,938 \$82, North Shook's Run Central Parks 7.63 \$133,525 \$6,676 \$140, Wahsatch - Caramillo Medians 2.34 \$40,950 \$2,048 \$42, Validation \$43, Validation \$44, Validation \$	Nevada - Polk	Medians	0.16	\$2,800	\$140	\$2,940			
Heather Crest Central Parks 4.50 \$78,750 \$3,938 \$82, North Shook's Run Central Parks 7.63 \$133,525 \$6,676 \$140, Wahsatch - Caramillo Medians 2.34 \$40,950 \$2,048 \$42, Total \$253,225 \$12,661 \$265,			Total	\$250,950	\$12,548	\$263,498			
North Shook's Run			Year 8						
Wahsatch - Caramillo Medians 2.34 \$40,950 \$2,048 \$42, Total \$253,225 \$12,661 \$265, Year 9 Betty Krouse Central Parks 2.14 \$37,450 \$1,873 \$39, Prairie Dog Central Parks 0.87 \$15,225 \$761 \$15, Prairie Grass Park Central Parks 1.84 \$32,200 \$1,610 \$33, Bijou Median Medians 1.11 \$19,425 \$971 \$20, Nevada - Taylor Medians 0.28 \$4,900 \$245 \$5, Deerfield South Parks 8.06 \$141,050 \$7,053 \$148, Total \$250,250 \$12,513 \$262, Year 10 Park District Acres Cost MV/FS Total Co						\$82,688			
Total \$253,225 \$12,661 \$265,	North Shook's Run	Central Parks	7.63	\$133,525	\$6,676	\$140,201			
Year 9 Betty Krouse Central Parks 2.14 \$37,450 \$1,873 \$39, \$39, \$15,225 \$761 \$15, \$25 \$761 \$15, \$25 \$761 \$15, \$25 \$761 \$15, \$25 \$761 \$15, \$25 \$761 \$15, \$25 \$761 \$15, \$25 \$761 \$15, \$25 \$761 \$15, \$25 \$761 \$15, \$25 \$761 \$33, \$33 \$39, \$32, \$200 \$1,610 \$33, \$31 \$33, \$31 \$30, \$32, \$32 \$32, \$200 \$1,610 \$33, \$32 \$33, \$32 \$33, \$32 \$33, \$32 \$33, \$32 \$33, \$32 \$33, \$32 \$33, \$32 \$33, \$32 \$33, \$32 \$33, \$32 \$33, \$32 \$33, \$32 \$33, \$32 \$33, \$32 \$33, \$32 \$33, \$32 \$32, \$32 \$33, \$32 \$33, \$32 \$33, \$32 \$33, \$32 \$33, \$32 \$33, \$32 \$33, \$32 \$33, \$32 \$34, \$32 \$34, \$32 \$34, \$32 \$34, \$32 \$34, \$32 \$34, \$32 \$34, \$32 \$34, \$32 \$34, \$32 \$34, \$32 \$34, \$32 \$34, \$32 \$34, \$32 \$34, \$32 \$34, \$32 \$34, \$32	Wahsatch - Caramillo	Medians	2.34	\$40,950	\$2,048	\$42,998			
Betty Krouse Central Parks 2.14 \$37,450 \$1,873 \$39, Prairie Dog Central Parks 0.87 \$15,225 \$761 \$15, Prairie Grass Park Central Parks 1.84 \$32,200 \$1,610 \$33, Bijou Median Medians 1.11 \$19,425 \$971 \$20, Nevada - Taylor Medians 0.28 \$4,900 \$245 \$5, Deerfield South Parks 8.06 \$141,050 \$7,053 \$148, Total \$250,250 \$12,513 \$262, Year 10 Park District Acres Cost MV/FS Total Co			Total	\$253,225	\$12,661	\$265,886			
Betty Krouse Central Parks 2.14 \$37,450 \$1,873 \$39, Prairie Dog Central Parks 0.87 \$15,225 \$761 \$15, Prairie Grass Park Central Parks 1.84 \$32,200 \$1,610 \$33, Bijou Median Medians 1.11 \$19,425 \$971 \$20, Nevada - Taylor Medians 0.28 \$4,900 \$245 \$5, Deerfield South Parks 8.06 \$141,050 \$7,053 \$148, Total \$250,250 \$12,513 \$262, Year 10 Park District Acres Cost MV/FS Total Co			Year 9						
Prairie Dog Central Parks 0.87 \$15,225 \$761 \$15, Prairie Grass Park Central Parks 1.84 \$32,200 \$1,610 \$33, Bijou Median Medians 1.11 \$19,425 \$971 \$20, Nevada - Taylor Medians 0.28 \$4,900 \$245 \$5, Deerfield \$50 South Parks 8.06 \$141,050 \$7,053 \$148, Total \$250,250 \$12,513 \$262, Year Year Year 10 Park District Acres Cost MV/FS Total Company	Betty Krouse	Central Parks		\$37,450	\$1.873	\$39,323			
Prairie Grass Park Central Parks 1.84 \$32,200 \$1,610 \$33,810 Bijou Median Medians 1.11 \$19,425 \$971 \$20,820 Nevada - Taylor Medians 0.28 \$4,900 \$245 \$5,520 Deerfield South Parks 8.06 \$141,050 \$7,053 \$148,600 Total \$250,250 \$12,513 \$262,700 Year 10 Park District Acres Cost MV/FS Total Company			0.87			\$15,986			
Bijou Median Medians 1.11 \$19,425 \$971 \$20, Nevada - Taylor Medians 0.28 \$4,900 \$245 \$5, Deerfield South Parks 8.06 \$141,050 \$7,053 \$148, Total \$250,250 \$12,513 \$262, Year 10 Park District Acres Cost MV/FS Total Co		Central Parks	1.84		\$1,610	\$33,810			
Nevada - Taylor Medians 0.28 \$4,900 \$245 \$5, Deerfield South Parks 8.06 \$141,050 \$7,053 \$148, Total \$250,250 \$12,513 \$262, Year 10 Park District Acres Cost MV/FS Total Co						\$20,396			
Deerfield South Parks 8.06 \$141,050 \$7,053 \$148,	Nevada - Taylor		0.28		\$245	\$5,145			
Year 10 Park District Acres Cost MV/FS Total Co	Deerfield	South Parks	8.06		\$7,053	\$148,103			
Park District Acres Cost MV/FS Total Co			Total	\$250,250	\$12,513	\$262,763			
	1941-4								
Cascade - Cache La Poudre -	Park	District	Acres	Cost	MV/FS	Total Cost			
	Cascade - Cache La Poudre -								
Colorado College Shares Medians 3.57 \$62,475 \$3,124 \$65,	Colorado College Shares	Medians	3.57	\$62,475	\$3,124	\$65,599			

